Ultra High-Speed 5G Router & Powerful Edge Computing Gateway

ICR-4453



Introduction



ROHS CE UK

The ICR-4453 is an Ultra-high-speed 5G NR (New Radio) Router & Powerful Edge Computing Gateway focused on the European market. The 5G "gigabit" speed and low latency, and high network availability is a real step to massive IoT - Mobile Internet access, Camera and security systems, Industrial systems, and many other high data demand applications. The router supports fallback via LTE (LTE-A Pro) and 3G networks for areas where 5G coverage is not developed vet.

The new router platform "v4" provides intelligence at the network edge with an extremely powerful Cortex A72 CPU at 1200 MHz, 4 GB eMMC memory, 4 MB flash memory, and 1024 MB RAM. The focus on high security underlines using TPM 2.0, and Tamper Button that ensure safe use in critical infrastructure systems.

The ICR-4453 is powered by the ICR-OS Linux operating system that provides a wide range of enhanced networking features. A secure Web interface allows users to configure and manage routers from remote locations. The router supports multiple configuration profiles automatic firmware updates, etc. The router can be used as a powerful edge computing gateway because of the support of many ways of software customization. Users may in ert Li, ux scripts and add new features by additional applications called Router Apps (Us a readules).

Features

- 5G NR Cellular Connectivity, Sub-6GHz
- 3GPP Release 15, Support both NSA and SA modes
- Quad-core CPU with 1 GB RAM
- 2× SIM, eSIM Ready, TPM 2.0
- 5× Gigabit Ethernet (Optional 4× PoE+ PSE)
- SFP Connector for SFP modules up to 10 Gbps
- GNSS Receiver, Micro SD Card
- RS232, RS485, CAN BUS, 2× DI, 2× DO, USB Host
- Robust metal cover with wall and DIN mount options
- Wide operational temperature range
- Optional Dual-Band WiFi

Project based customization: SSD disc, Lival Concurrent WiFi AP, Bluetooth

There is an existing free library or nouter Apps or the user may create own app using Advantech SDK. The cataray can easily run applications like Node-RED or Docker that open the way to a muni cor ainer world.

The ICR-4453 is 'sig' ed and manufactured for use in tough environmental conditions. Specifications include a wide operating temperature ranges from -40 up to +75 °C. It accep's ir put voltage range from 9 V DC to 48 V DC and is equipped with sleep mode for inducing electrical consumption.

As a Standard, ICR-4453 is equipped with five Ethernet 10/100/1000 Mbps (1× ir Lependent and 4× switch), SFP cage (independent port), one USB host 2.0, microSD reader, serial lines RS232 and RS485, CAN Bus, two binary inputs, and two binary outputs. This router contains two SIMs readers, which are placed on the rear side of the device. There is also the possibility to use one eSIM. ICR-4400 has two mPCle connectors that can be used for two WiFi modules. The router is supplied in a robust metal casing for a wall mount (DIN mount is optional).

ICR-4453 is easy to manage using WebAccess/DMP, full-featured cloud-based management, provisioning, and monitoring tool for mass deployment. The WebAccess/ VPN is a perfect way how to create secure virtual private networks on the Internet.















WebAccess/DMP WebAccess/VPN

Order Codes

Model no Order	Codes	REGION	5× Gigabit Ethernet	4× PoE PSE+	SFP cage (up to 10 Gbps)	RS232 RS485 CAN BUS I/O	GNSS	4× ANT	2× SIM	WiFi 802ac	Operating Temperature
	ICR-4453	EMEA	✓		✓	✓	✓	✓	✓	NONE	-40 to +75 °C
6.0mm	ICR-4453S	EMEA	✓	✓	~	✓	✓	✓	✓	NONE	-40 to +75 °C
*********	ICR-4453W	EMEA	✓		✓	✓	✓	✓	✓	3×3 MIM0	-40 to +75 °C
********	ICR-4453WS	EMEA	✓	✓	✓	✓	✓	✓	✓	3×3 MIM0	-40 to +75 °C
	ICR-4453W1	EMEA	✓		✓	✓	✓	✓	√	3×3 MIM0	-40 to +60 °C
*********	ICR-4453W1S	EMEA	✓	✓	✓	✓	✓	✓	✓	3×3 MIM0	-40 to +60 °C

ICR-4453

Specifications

System	
CPU	Quad-Core ARM Cortex-A72, 1200 MHz
Memory	RAM - 1024 MB eMMC - 4096 MB (838 MB for Router Apps, 512 MB for customer data)
Watchdog	HW Watchdog
RTC	Battery backup RTC
TPM	Trusted Platform Module (TPM) 2.0
Interfaces	
Ethernet	5× Ethernet (4+1), RJ45, 10/100/1000 Mbps *Optional 4× PoE PSE, IEEE 802.3at-2009 (PoE+) and IEEE 802.3af-2003 (PoE) (PoE use is limited — see the ICR-4461 user manual)
SFP Cage	1× SFP cage (up to 10 Gbps)
Serial Lines	1× RS232 (Tx, Rx, GND, RTS, CTS) 1× RS485 (A(-), B(+), GND) 1× CAN (CAN_H, CAN_L) (14-pin terminal block)
1/0	2x Digital Input (3 mA consumption) 2x Digital Output (Open Drain, 48 V / 500 mA) (14-pin terminal block)
USB	1× USB 2.0 Host Connector
MicroSD Card	1× Micro SD Card Slot
Reset Button	Reboot / Factory reset
LED Indicators	System, 3-level signal strength, Data activity, SIM1/SIM2 status 3G/4G/5G technology, 2× Input, 2× Output, User, ETH

GNSS	
Antenna	1× SMA connector, active (300 mA)
Systems	GPS, GLONASS, BeiDou, Galileo, CLSS SBAS
Protocol	NMEA
Ac Time-to-First-Fix	Cold 25 s, Warm 10 s

Environmental					
Power Supply	9 – 48 V DC (2-pin terminal block)				
Consumption	Without WiFi Idle 4.6 W / Average 6.1 W / Peak 14 W With WiFi Idle 5.9 W / Average 8.1 W / Peak 16 W PoE PSE without WiFi Idle 4.9 W / Average 6.1 W / Peak 128 W PoE PSE with WiFi Idle 6.2 W / Average 8.1 W / Peak 130 W				
Sleep Mode	Yes, 24 mW, 310 mW for PoE PSE				
Operating Temperature	-40 to +75 °C -40 to +60 °C - ICR-4453W1 , ICR-4453W1S				
Storage Temperature	-40 (1 +25 °C				
Humidity	1 to \$ 7 %				
IP Cover	IP3u				
Physical Characteristics					
Dimensions	47 × 110 × 195 mm				
Enclosure	Robust Metal Case, Grounding Screw				
Mounting	Wall Mounting, DIN Rail (optional)				
Weight	1275 g				

ViFi - optional (ICR-4453W, ICR-4453WS, ICR-4453W1, ICR-4453W1S)				
Antenna	3× R-SMA connectors, 3×3 MIMO			
Standards	IEEE802.11 ac/a/b/g/n 2.4 GHz / 5 GHz			
Data Rate	Up to 600 Mbps @ 2.4 GHz Up to 1300 Mbps @ 5 GHz			
Security	WEP, WPA, WPA2, WPA3, 802.1X			
Modes	Access Point (unlimited clients), Station, Multirole STA & AP			

Cellular Interface				
SIM Slots	2× SIM (Mini SIMs – 2FF) 1× eSIM Ready			
Antennas	4× SMA connector			
5G NR frequency bands	5G NSA Bands: n1/n2/n3/n5/n7/n8/n12/n20/n25/n28/n38/n40/n41/n48/n66/n71/n77/n78/n79 Transfer rate: 2.5 Gbps (DL), 650 Mbps (UL) 5G SA Bands: n1/n2/n3/n5/n7/n8/n12/n20/n25/n28/n38/n40/n41/n48/n66/n71/n77/n78/n79 Transfer rate: 2.1 Gbps (DL), 450 Mbps (UL)			
LTE Parameters	Supported frequency bands: B1/B2/B3/B4(B66)/B5(B18/B19/B26)/B7/B8/B12(B17)/B13/B14/B20/B25/B26/B28/B29/B30/B32/B34/B38/B39/B40/B41/B42/B43/B46(LAA)/B48/B71 Transfer rate: 1 Gbps (DL), 211 Mbps (UL)			
HSPA+/UMTS Parameters	Supported frequency bands: B1/B2/B3/B4/B5/B6/B8/B19 Transfer rate: 42 Mbps (DL), 5.76 Mbps (UL)			

ICR-4453

Software	
Operating System	ICR-OS (Linux based)
SW Customization	Router App
Application Development	Open Linux, *Python, BASH, C/C++, *Node-RED, *Docker
Networking Features and Protocols	DHCP, NAT/PAT, SSH, VRRP, PPPoE, SNMP, SMTP, Dynamic DNS client, DNS proxy, VLAN, QoS, *DMVPN, NTP Client/Server, *Routing protocols RIP, BGP, OSPF, IS-IS, NHRP, Backup Routes, Port Forwarding, Host Port Routing, Ethernet Bridging, Load Balancing, IPv6 Dual Stack
Industrial Protocols and IoT	*Modbus RTU/TCP gateway, *IEC 60870-5-101 to 104 gateway, *DF1, *DNP3, *MQTT, *LWM2M
Security	HTTPS, SSH, SFTP, DMZ, Firewall (IP Filtering, MAC address filtering, Inbound and outbound Port filtering) VPN Tunneling – WireGuard, OpenVPN, *EasyVPN, IPsec with IKEv1 and IKEv2, GRE, L2TP, PPTP Authentication – RADIUS, TACACS+, 2FA, *SCEP Encryption – DES, 3DES, AES, RSA, MD5, SHA
Firmware Management	Automatic firmware updates — server, locally via LAN or remotely via WAN Over-the-Air cellular module firmware updates
Diagnostic/Log	Status – Signal Strength, Data Usage, Detailed Long Term Statistics One CLICK report – Current Configuration, Factory Identification, Routing Table Log – System Log, Reboot Log, Kernel Log Remote Diagnostics (via SSH)
Event Engine	StartUp script & Up/Down script (Own rules based on Digital Inputs, Network Parameters, Data Usage, Timer, Power, Device Temperature) Report Types: SMS, email, SNMP Trap
Configuration	Web server, SSH, Four configuration switchable profiles, Automatic configuration update from server, Backup & Restore configuration
Advanced Software Tools	WebAccess/DMP – Remote Device Provisioning, Monitoring & Manage, Sult Hatform WebAccess/VPN – Advanced Secure Networking Platform

^{*}Functionality is available with installed Router App

Standards & Regulations	
Radio	EN 301 908-1, EN 301 908-2, EN 301 908-13, EN 3 73 4 12, EN 301 893, EN 300 328
EMC	EN 301 489-1, EN 301 489-17, EN 301 4?9-1, F v 201 489-52, EN 610000-6-2, EN 55032, EN 61000-4-2, EN 61000-4-3, EN 61000-4-5, EN 61000-4-5, EN 61000-4-6
Safety	EN 62 368-1, IEEE 802.3
Transportation	**E-mark
National	CE, UKCA
Mechanical	EN 60068-2-27, EN 6006(-2-3-) EN 60529
Climatic	EN 60068-2-2, EN 6° 168-1-1, EN 60068-2-14, EN 60068-2-30
Environmental	REACH, RoHS3, 'EEE
Cellular Module Approvals*	Regulatory, ^CF, CE, rCC, PTCRB, IC, JATE/TELEC, RCM Carrier: Deutsche Telekom, AT&T, FirstNet, T-Mobile, Verizon (planned), Telstra

^{*-} Approvals are valid for the integrated cellu. r moc. le inside the router only. Cellular module approvals are not always applicable for the whole router – see "Standards and Regulations" chart for complete router approvals available. **- Models having IC?-4453W1, ICR-4453W1S order codes have no E8 certification.

Accessories

Part Number	Description	Included in the package
BB-CON-WR2	2-pin PWR connector	
CON-ICR44-14	14-pin Serial / IO connector	✓
	Wall mount kit	
BB-DIN-ICR32	DIN clip (2 pcs are necessary for the mounting)	
RPS-ICR4-WR2-M	Wall mount Power supply, 12 V/1.5 A, EU, UK, US, AUS plugs	
RPS-ICR4-WR2-PSE	**Desktop Power supply POE PSE, 48 V / 1.35 A, (without Power Cord)	
BB-PWRCORD-AUS	AUS Power Cord (for RPS-ICR4-WR2-PSE)	
BB-PWRCORD-EU	EU Power Cord (for RPS-ICR4-WR2-PSE)	
BB-PWRCORD-UK	UK Power Cord (for RPS-ICR4-WR2-PSE)	0.151
BB-PWRCORD-US	US Power Cord (for RPS-ICR4-WR2-PSE)	Optional
BB-KD-ETH	Ethernet cross cable, 1.5 m, Shielded	
OPT1-ANT-WFT-06	Antenna Wi-Fi, Terminal (3 pcs are recommended for full 3×3 MIMO performance)	
OPT1-ANT-GNS-20	Antenna GNSS, magnetic	
ANT-LTE5G-025	Antenna 5G/LTE, Terminal (4 pcs are recommended for full cellular 5G performance)	
BB-2J7B83BC-150	Antenna 4in1 5G/LTE MIMO, Screw mount, 4× cable 1.5 m	
BB-2J7184BGFC-150	Antenna 5in1 5G/LTE MIMO, GNSS, Screw mount, 5× cable 1.5m	

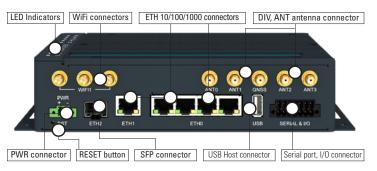
For more Antenna accessories visit www.advantech.com

**Required power supply when used PoE/PoE+ on all ports is 48V / 150W

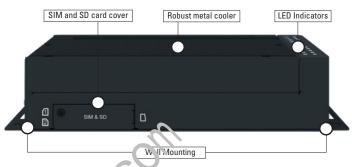
ICR-4453

Views

FRONT VIEW



REAR VIEW




LEFT SIDE VIEW




RIGHT SIDE VIEW



BOTTOM VIEW - WALL MOUNT K



BOTTOM VIEW - DIN HOLDERS



ICR-4453

Dimensions - Technical Drawing

Unit: mm

Wall Mount

